

Technical Assistance for Assessment of Turkey's Potential on Transition to Circular Economy

EuropeAid/140562/IH/SER/TR

Activity 2.1.1 - Workshops for Strategy Development

Second Workshop Ankara, May 16th – 18th, 2023

Working Group Instructions
Onur Akpulat, Technical Component Leader

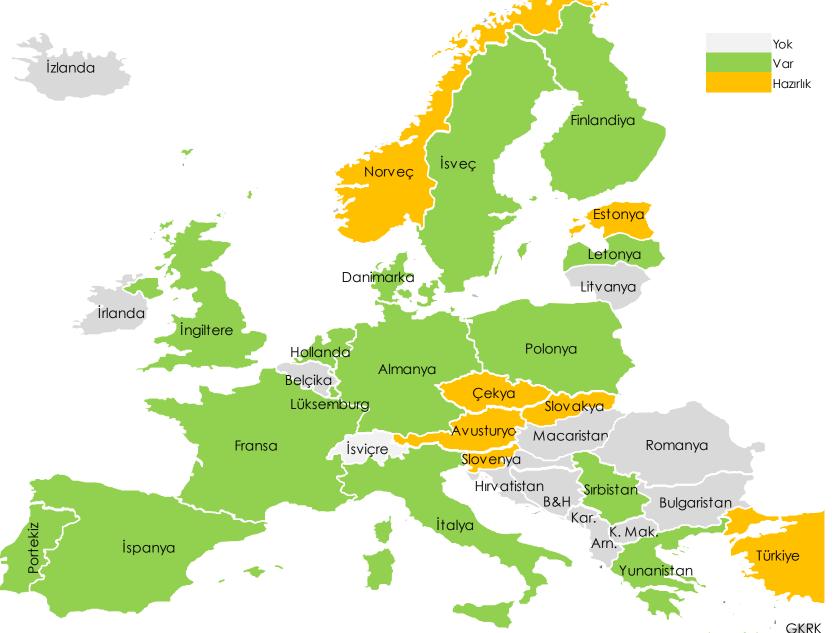








NATIONAL CEAP AND STRATEGIES IN THE EU

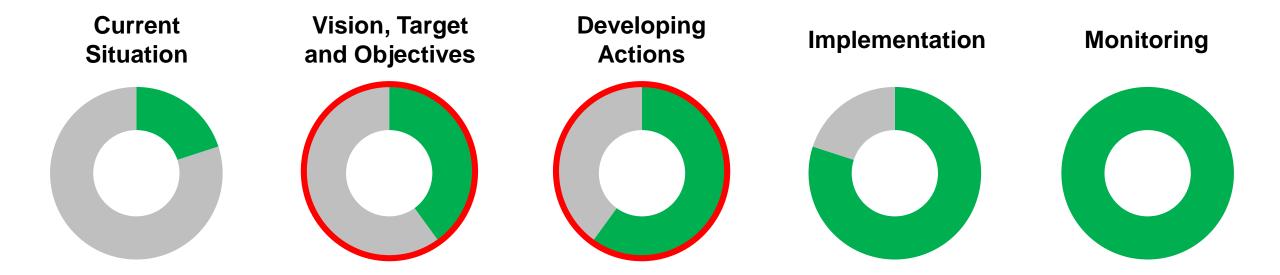


Malta

- 15 countries prepared and started to implement their national strategies and action plans.
- o 7 countries continue their work.
- Within the scope of the "Technical Assistance for Assessment of Turkey's Potential on Transition to Circular Economy", preparations for the national action plan have been started.


https://dongusel.csb.gov.tr/

STRATEGY AND ACTION PLAN STEPS



DAY 1 - VISION, TARGET AND OBJECTIVES

TURKEY'S CE VISION AND TARGET

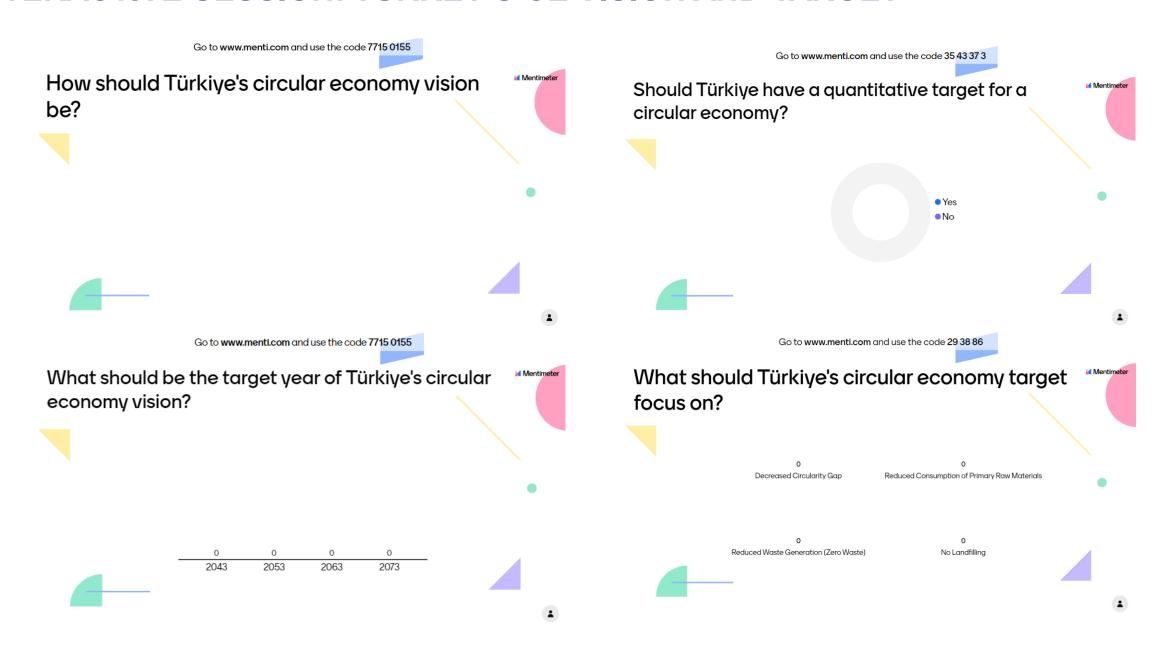


It will be the **future message** of Turkey regarding the **target** it has set for the transition to a circular economy and where it wants to be on a national and international scale.

INTERACTIVE SESSION: TURKEY'S CE VISION AND TARGET

Go to www.menti.com and use the code 3768 9953 Why does Türkiye need a circular economy?

INTERACTIVE SESSION: TURKEY'S CE VISION AND TARGET



DAY 2 - STRUCTURING THE STRATEGY

WORKING GROUP INSTRUCTIONS

Developing Strategic Goals (50 mins)

- 0. Introduction and Choosing Group Spokesperson
- 1. Strategic Goal associated with each EU CEAP Action Area

Elaborating the Strategic Goals with Key Objectives (90 mins)

- 2. Intervention Areas
- 3. Key Value Chains

Prioritization of Key Value Chains (90 Mins)

Group Presentation (90 mins)

7 Groups → 10-12 mins of presentations

- Presentation of Strategic Goals, Key Objectives and Prior Key Value Chains
- Other notes

STRATEGIC GOALS

Please write down one strategic goal directly associated with each Action Area of the EU CEAP.



- A. SUSTAINABLE PRODUCT POLICY
- **B. KEY PRODUCT VALUE CHAINS**
- C. LESS WASTE MORE VALUE



- E. CROSSCUTTING ACTIONS
- F. LEADING EFFORTS AT GLOBAL LEVEL
- **G. MONITORING THE PROGRESS**







WORKING GROUP 1: STRATEGIC GOALS

GROUP 1	GROUP 2	GROUP 3	GROUP 4	GROUP 5	GROUP 6	GROUP 7

FROM STRATEGIC GOALS TO OBJECTIVES

Strategic Goal A:

Objective A1:

Action A1.1:

Action A1.2:

. . .

Objective A2:

Action A2.1:

Action A2.2:

. . .

Strategic Goal B:

Objective B1:

Action B1.1:

Action B1.2:

. . .

Objective B2:

Action B2.1:

Action B2.2:

. . .

WORKING GROUP 2: ELOBORATING THE STRATEGIC GOALS WITH KEY OBJECTIVES

Cooperation,
Regulations

Networks and
Awareness Raising

Awareness Raising

Cooperation,
Data, Indicators and
Monitoring

Financing and
Economic Instruments

Financing and
Investment and
Infrastructure

Infrastructure

Technology,
Innovation and
Digitalization

SRM and Industrial
Symbiosis

ELOBORATING THE STRATEGIC GOALS WITH KEY OBJECTIVES

Please write down the key objectives to be reached under the related goals.

Topics of Discussion

- Regulations
- Cooperation, Networks and Awareness Raising
- Data, Indicators and Monitoring
- Financing and Economic Instruments
- Investment and Infrastructure
- Technology, Innovation and Digitalization
- SRM and Industrial Symbiosis

Key Value Chains

- Plastics (including Microplastic, Macroplastics and Marine Litter)
- Textiles
- Food and Biomass
- Electronics and ICT
- Batteries and Vehicles
- Construction and Demolition Waste and Buildings
- Packaging and Packaging Waste

PRIORITIZATION OF KEY VALUE CHAINS

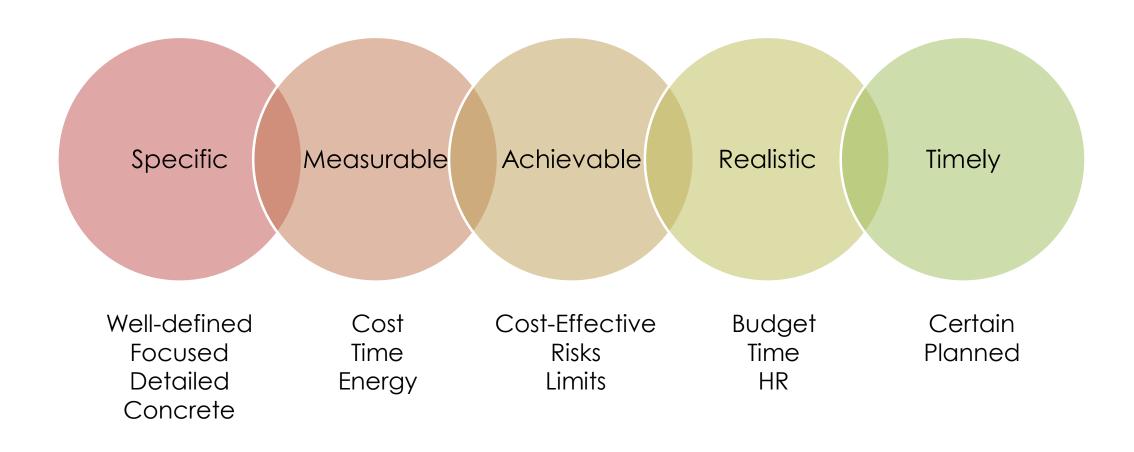
Please select the 15 areas you see as the top priority and explain the reason and context.

Aspect Sector	Regulations	Cooperation, Networks and Awareness Raising	Data, Indicators and Monitoring	Financing and Economic Instruments	Investment and Infrastructure	Technology, Innovation and Digitalization	SRM and Industrial Symbiosis
Plastics							
Textiles				X			
Food and Biomass			X				
Electronics and ICT							
Batteries and Vehicles							
CDW and Buildings							
Packaging and Packaging Waste							

DAY 3 - ACTION DEVELOPMENT, RESPONSIBLE ORGANIZATIONS AND TIMETABLE

KEY PRINCIPLES FOR ACTION DEVELOPMENT

Actions should be associated with the vision and strategic goals.



FROM GOALS TO ACTIONS

Strategic Goal A:

Objective A1:

Action A1.1: Action A1.2:

. . .

Objective A2:

Action A2.1:

Action A2.2:

Strategic Goal B:

Objective B1:

Action B1.1:

. . .

Objective B2:

Action B2.1:

Action B2.2:

. . .

ACTION DEVELOPMENT

- 1. Regulation
- 2. Infrastructure, Technology & Innovation
- 3. Institutional Structure and Cooperation
- Finance and Economic Instruments

Implementation Period

Short: Up to 3 years (2023-2025)

Medium: Up to 8 years (2023-2030)

Long: Longer than 8 years (2023-2053)

Estimated Cost

Low: <100 million TL

Medium: 100 million - 1 billion TL

High: >1 billion TL

Action A1.1:

Current Situation:

Activities to be Conducted:

Implementation Period:

Estimated Cost:

Responsible Organizations:

Role/Contribution of the MoEUCC:

Possible Risks in Implementation:

WORKING GROUPS

Plastics	Textiles	Food and Biomass	Electronics and ICT	Batteries and Vehicles	CDW and Buildings	Packaging and Packaging Waste
	- Company	0.0				_ 6















WORKING GROUP INSTRUCTIONS

Developing Actions (40-45 mins)

- 0. Introduction and Choosing Group Spokesperson
- 1. Actions under related Topic

Elaborating Actions (20-30 mins)

- 2. Implementation Period, Expected Cost
- 3. Responsible Organizations, Possible Risks in Implementation

Group Presentations (60 mins)

- 7 Groups → 8-10 mins of presentations
- Presentation of actions
- Other notes



Thank You.

Türkiye Döngüsel Ekonomi IPACevre

@turkiyedonguselekonomi @ipa.cevre

@trdonguseleko @ipacevre

Türkiye Döngüsel Ekonomi IPA Çevre/Environment TÜRKİYE

Türkiye Döngüsel Ekonomi IPA Çevre

dongusel.csb.gov.tr







